

2023 Final Budget Presentation

March 28, 2023

Budget Process



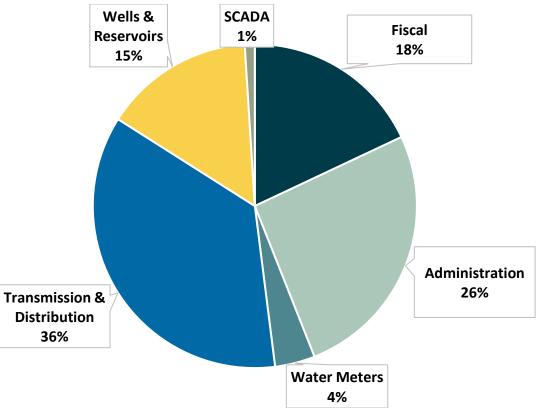
- ✓ Development/update of departmental work plans
- ✓ Budget Survey
- ✓ Strategic Priorities Community Engagement Session
- ✓ Committee of the Whole Budget meetings:
 - Water & Sewer Long Term Financial Plan (LTFP) Updates
 - Preliminary Water & Sewer Operational, Capital Budgets
 - Preliminary General Operational & Capital Budgets
 - Future Policing Costs / Tax Burden Analysis
- Final direction from Council / Final Budget Presentation
- Given State Financial Plan & Annual Tax Rate Bylaws adopted by May 15th

2023 Water Operations

- Revenue: \$2,194,284 (Parcel taxes, user fees)
- Expenses: \$1,724,132
- Available for Capital projects: \$470,152

5% Increase to Parcel Taxes & User Fees as per Long Term Financial Plan

2023 Water Operations Expenses

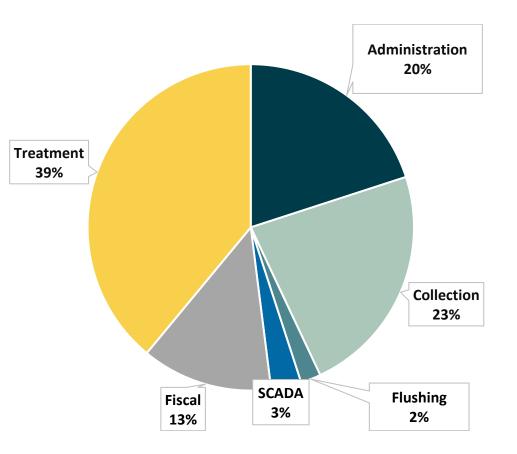


2023 Sewer Operations

- **Revenue:** \$2,275,707 (Parcel taxes, user fees, reserves & other recoveries)
- Expenses: \$2,030,043
- Available for Capital projects: \$245,664

5% Increase to Parcel Taxes & User Fees as per Long Term Financial Plan

2023 Sewer Operating Expenses

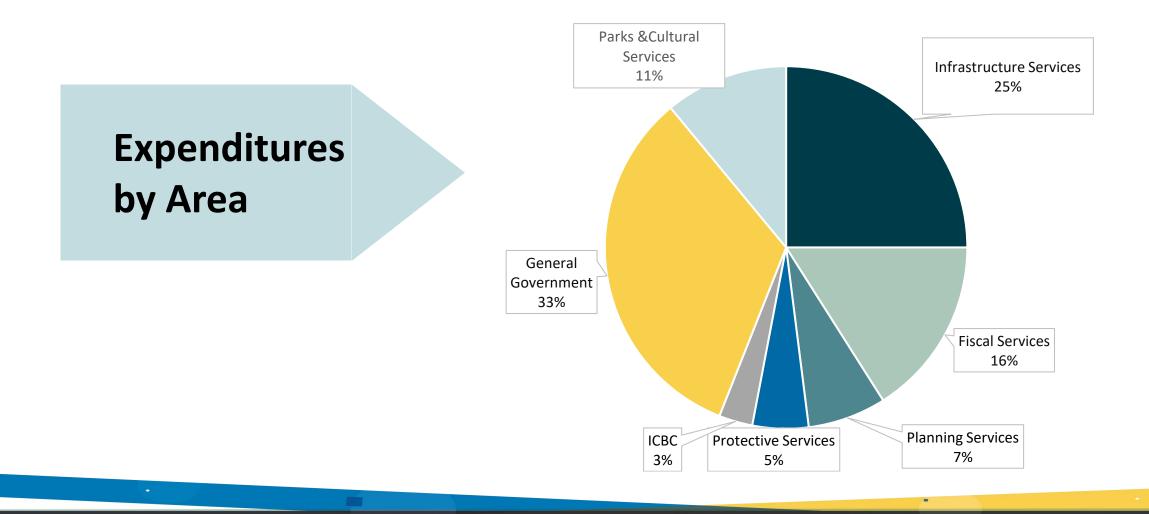


2023 General Operations - \$8,726,230

General Revenue 64% **Grants & Flow Through Funding** 11% Infrastructure Services 8% **Planning & Protective Services** 6% **Rental Income** 4% **Other (incl. transfers from reserves)** 4% ICBC 3% 10% 30% 0% 20% 40% 50% 60% 70%

Revenue / Funding Sources

2023 General Fund Operations - \$8,573,730



2023 General Fund Operations

Overall tax increase of 6.5%

5% for future policing costs (now 10% per year)
1.5% taxation funding to support capital projects



Effect of a 6.5% Municipal Tax Increase

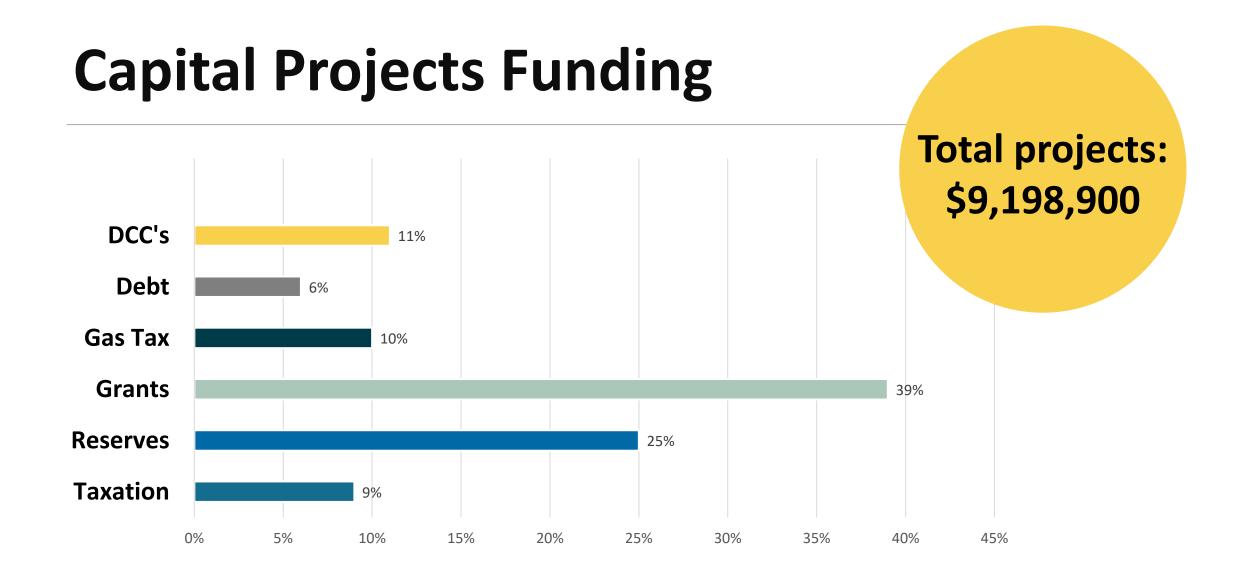


The owner of an average residential property valued at \$921,118 pays an additional \$63.38 in municipal taxes, given a 6.5% increase.



The owner of an average commercial property valued at \$1,157,400 pays an additional \$332.66 in municipal taxes, given a 6.5% increase.


2023 Capital Projects Highlights




Water Projects Total Budget \$2,114,300



Well 6 Facility (\$964K, 2022 carry-over)



Venture Way and Cascade Crescent Water Mains (\$472K)



School Road Reservoir Seismic Assessment (\$100K)

Sanitary Sewer

Total Budget \$1,820,600

- Emergency Diesel Pump (\$200K)
- Strategic Plan Update (\$135K, 2022 carry-over)
- Centrifuge Replacement (\$950K)



General

Total Budget \$ 5,264,000

- Whitetower Park Pond (\$1.51M)
- Pebbles Beach Access Restoration (\$231K)
- OCP Update (\$110K)
- •Natural Asset Management (\$235K)





QUESTIONS?

.